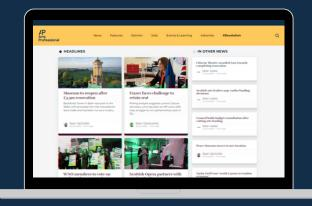
/P Arts Professional



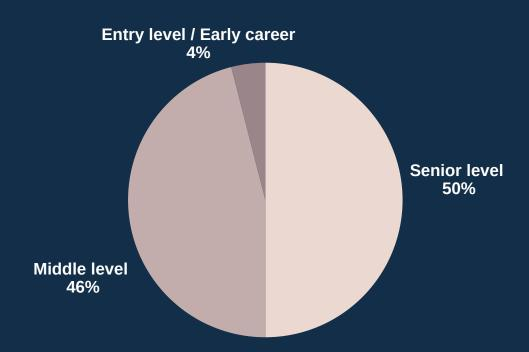
AP in numbers

Readership profile

Arts Professional readers work in cultural venues, companies, institutions and organisations connected with the arts and cultural sector. This includes theatre, visual arts, dance, digital art, heritage, music, literature and many other artforms. Some work for local authorities, funding and policy making bodies, sector support, trade or membership organisations, community arts charities, education providers, development agencies or consultancies and service providers. Others are trustees, freelance arts professionals or creative practitioners. Many have more than one role in the sector.

Level of work in the sector ¹

A high proportion of readers are in senior and middle management roles, including a significant freelance core.

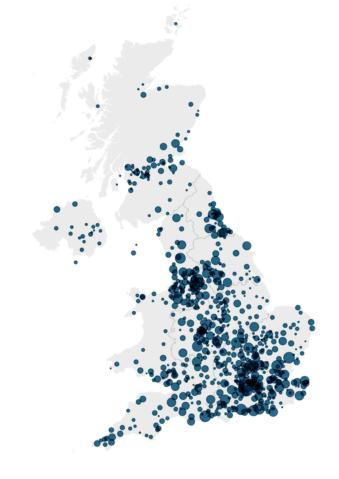


Website user location²

UK Region	% of UK
England	88.83%
Scotland	5.03%
Wales	4.72%
Northern Ireland	1.42%
& Isle of Man	

Outside UK Region	% of World
United Kingdom	79.32%
United States	5.26%
Europe	9.24%
(excluding Ireland)	
Rest of the world	6.18%

Total Users: 795,197



Reader job role responsibilities ⁵

Organisational development / Strategic planning / Policy-making	55.1%	
Project management	52.2%	
General administration	51.3%	
Marketing / Press and PR / Audience Development	43.3%	
Project Evaluation	38.2%	
Fundraising	37.9%	
Artistic Direction / Programming / Curating	37.1%	
Education / Outreach	33.1%	
Finance / Accountancy	33.1%	
Co-ordinating / Leading workshops	29.6%	
Web / digital	28.8%	
Producing	26.6%	
Research	25.3%	
Human resource management	24.7%	
Consultancy / Giving advice	21.5%	
Teaching / Lecturing / Training	20.7%	
Facilities management /	16.9%	
Operations / Security Front-of-house / Box office	16.4%	
Backstage / Technical	9.1%	
Performing / Creating art / Artist	7.3%	
Other	5.4%	

Job Category	% of jobs advertised	Common job titles advertised	
Organisational Development / Strategic Planning / Policy Making	17.4%	Chief Executive Officer / Trustees / Executive Director	
General Administration	16.3%	Administrator / General Manager / Venue Manager	
Marketing / Press and PR / Audience Development	16%	Marketing Manager / Communications Manager / Digital Marketing Manager	
Performing / Producing / Directing / Creating Art	9.5%	Creative Producer / Senior Producer / Digital Producer	
Fundraising	7.6%	Development Manager / Head of Development / Individual Giving Officer	
Artistic Direction / Programming / Curation	7.2%	Artistic Director / Programme Manager	
Education / Outreach	6.5%	Community Engagement Manager / Learning & Participation Officer	
Backstage / Technical	3.5%	Technical Manager / Venue Technician	
Finance / Accountancy	3%	Finance Manager / Director Finance & Administration	
Facilities Management / Operations / Security	2.8%	Head of Operations / Operations Manager	
Front of House / Box Office / Sales	2.6%	Visitor Services Manager / Box Office Manager	
Project Management	2.5% Project Manager / Project Coordinate		
IT / Digital	2%	eCommerce Manager / Digital Content Manager	
Consultancy / Giving Advice	1.2%	Heritage Plan Consultant / Culture Strategy Consultant	
Human Resource Management	0.7%	Head of Artist Services / HR & Administration Manager	
Research	0.6%	Insights Officer / Research Assistant	
Teaching / Lecturing / Training	0.5%	Tutor / Music Dept Manager	
Co-ordinating / Leading Workshops	0.3%	Creative Learning Facilitator	

Media Channels

Weekly email distribution ⁴

29,655 ArtsJobFinder 16,407

Professional Development

22,226

News & Good reads

Social media followers³



65,112

@ArtsPro

X

16,219@ArtsPro_Opps



11,000
ArtsProfessional &
ArtsProfessionalOpps



12,411
Arts Professional &
Arts Professional Jobs

Website readership

Web traffic²

66,266

Average monthly website visitors



113,682

Average total monthly pageviews



Average monthly pageviews August 2023 to July 2024

Editorial views 326,669 News views 406,723 Jobs views 270,785

Job views August 2023 to July 2024 4

Averag	ge views	Most viewed
Job advert basic	141	472
Job advert standard	179	795
Job advert premium	298	1555

Top 10 features August 2023 to July 2024 ²

Reporting requirements: NPO leaders share their frustrations

Theatre's model is broken

Mind your language

You don't get to work in the arts and support the monarchy

The art of the turnaround

Open letter to Dame Mary Archer

Freelance frustration

Trans inclusion guidance for museums is high risk

A trailblazer over four decades

Arts Council England: What is to be done?

Top 10 news articles August 2023 to July 2024 2

ACE warns NPOs of 'political statement' dangers

Frazer orders full-scale review of ACE

EXCLUSIVE: ACE drops reporting requirements over data platform glitches

Drama school to close after review reveals courses 'pushed students to the edge'

Debbonaire: More money for arts 'my first priority'

Gender debate 'fracturing Arts Council England'

Exodus of artistic directors 'symptom of sector neglect'

Rising number of unsuccessful NPO applicants shutting down

Performing arts among fastest growing sectors of economy

Theatres close due to aerated concrete concerns

Sources

(August 2023 to July 2024 unless stated otherwise)

- 1. Arts Professional Readership Survey July 2022
- 2. Google Analytics
- 3. X, Facebook and LinkedIn Analytics
- 4. Arts Professional Analytics
- 5. Arts Professional ArtsPay Survey July 2022